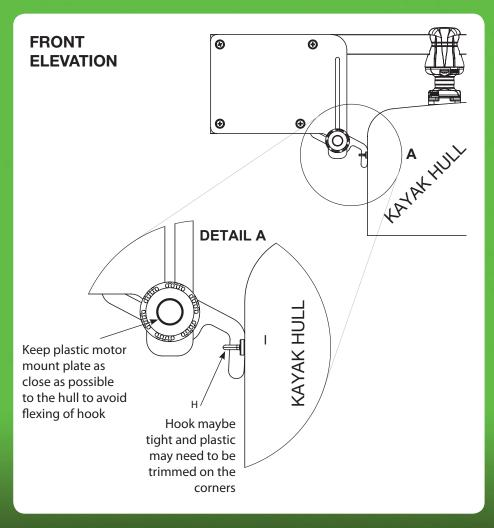


UNIVERSAL KAYAK MOTOR MOUNT Installation Instructions



Super easy to clip on and off, your kayak can change from paddle only, to motor ready in under 30 seconds. This bracket will fit most models of kayak, and is suitable for, but not limited to the following motors:

- Minn Kota, all transom mount models
- Water Snake, all transom mount models • MotorGuide, all transom mount models
 - Torqeedo, all transom mount models



Tools required:

No. 3 Phillips screwdriver, 10mm socket, 8m socket, 5mm drill bit, 3mm drill bit.

Note:

We strongly recommend that you tether your motor to the kayak while in use.

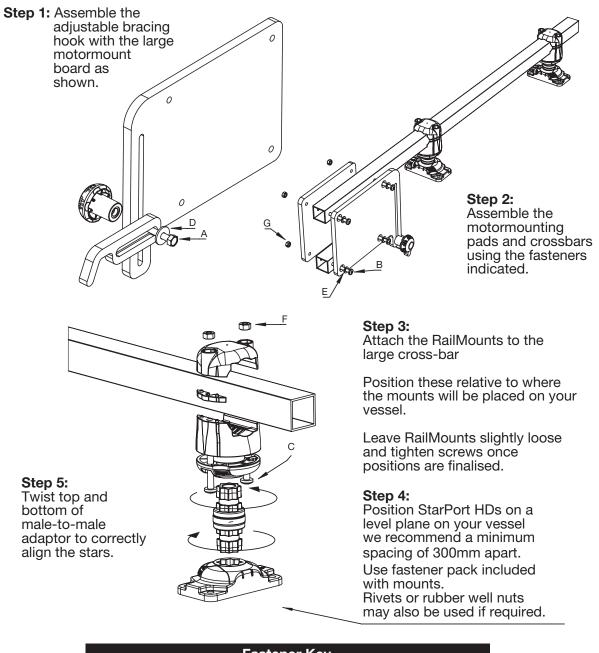
Loss of motors while using the RAILBLAZA Kayak Motor Mount is not covered by warranty.

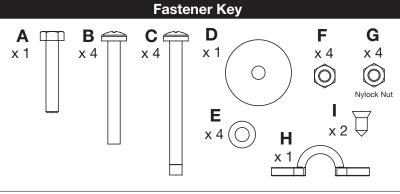
www.railblaza.com



UNIVERSAL KAYAK MOTOR MOUNT

Installation Instructions





www.railblaza.com